

### ROCKDOOR

#### Rock Solid Everytime

#### Welcome to Rockdoor.

Established in 1996 Rockdoor has been instrumental in the development of composite doors, leading the way in style, innovation and security. To this date, we have produced almost half a million doors from our high-tech manufacturing facility in Lancashire.

Rockdoors are tailor-made from scratch for the ultimate in strength, with each door being manufactured to your exact requirements here in the UK.

Our vast collection of composite doors are thoughtfully designed to suit many different tastes and property styles. The range features many individual door styles, from the contemporary to the traditional, and includes the market leading Rockdoor Stable door and French doors.

Strength & Security An Inner Strength	4-5 6-7
Ultimate Series Features & Benefits Door Styles & Glass Designs Ultimate Series Options	8 10-41 42-43
Elite Series Features & Benefits Door Styles & Glass Designs Elite Series Options	44 46-55 56-57
Select Series Features & Benefits Door Styles & Glass Designs Select Series Options	58 60-65 66-67
Colour Options iPhone & iPad App Series Comparison	68 69 70-71



### ROCKDOOR

#### Rock Solid Strength & Security

The founding principles of Rockdoor were to create a composite door that was a 'cut above the rest', both in terms of style and security.

Almost two decades on, Rockdoor is now so well renowned for the strength and security of our door that even the Fire Service & Police have to practice gaining access to it in the unlikely event of an emergency.

Rockdoor hit the front pages back in 2004 with the headline 'Door that Beat the Bobbies'. Local Police had to abandon their attempts of breaking into a Rockdoor - even with battering rams - as the strength and security of a Rockdoor stopped them in their tracks.

This accolade surpasses any accreditation in the industry by some distance, and is testament to the security that only a Rockdoor can afford

To see for yourself why a Rockdoor is so secure, please see pg 6 & 7.

#### Secured by Design

Rockdoor is manufactured in accordance with Secured by Design, an accreditation fully backed by the police. All Secured by Design products are tested in accordance with strict guidelines to reduce crime. To ensure your door meets these requirements, simply specify your Rockdoor to be Secured by Design.



3





#### A Cut Above the Rest

What better way to demonstrate the strength and security of a Rockdoor, than the above picture showing the Fire Service trying to gain entry through the door whilst on a training exercise. The service recently visited our manufacturing facility to practice getting into a Rockdoor, in the rare event of having to force entry in an emergency. To help them in their training, they used a high tech diamond tipped power saw – something even expert burglars don't carry with them.

## THE ULTIMATE

### Rockdoor

#### Secure

Rockdoors are designed to be as secure as possible. Multipoint locks, steel drill plates, cylinder protectors, outer & inner frame reinforcing and anti-bumping cylinders provide complete peace of mind.

#### Strong

Rockdoor is made with a unique engineered door system 'made to measure' for strength, not 'cut to fit' which weakens the door. It is designed with a bespoke reinforced inner & outerframe, specially designed to hold all the components including locks, deadbolts & hinges.

#### **■Thermally Efficient**

Rockdoor is the most thermally efficient door available with an entire Series available with an A-Rating for thermal performance. Press glazed technology, sash thickness, PU foam, PVC-U skins and thermally efficient soft coat glass are used to achieve an A-Rating.

#### Durable

Rockdoors are manufactured from high impact PVC-U to match windows. All coloured/wood doors are protected by Heat Shield technology meaning your door won't crack, bend or warp.

#### Style

Whatever your preference, Rockdoor has the UK's widest range of door styles, glass designs, colours and furniture options.

#### Low Maintenance

PVC-U is low maintenance and only requires an occasional wipe down with warm soapy water. As a Rockdoor contains no wood, it's impervious to water meaning it won't swell.



#### **Multipoint Hook Locks**

German engineered hook locks exclusive to Rockdoor. Made from steel and brass for ultimate strength & security.

#### **Argon Glass Unit**

Toughened glass units filled with Argon Gas to provide the most thermally efficient door available.

#### **Carbon Fibre**

An industry first, Rockdoors Carbon Fibre reinforced inner-frame makes it the strongest door frame on the market.

#### **Cylinder**

Secured by Design Cylinder, anti-bump and antipick manufactured to British Standards 1303.

#### **Cylinder Guard**

Zinc cylinder guard protector to stop lock barrels from being snapped.

#### **Steel Drill Plates**

Concealed & reinforced steel drill plates prevent locks from being drilled out by thieves.

#### **Engineered Frame**

The door skeleton is welded together and is impervious to moisture ensuring it won't swell or rot

#### **An Inner Strength**

The illustration on the opposite page provides an interesting insight into what goes on under the surface of a Rockdoor. Our innovation and engineering expertise in composite door development, backed by our attention to detail will go a long way to ensuring you and your family's security.









Brass hook locks engage into full length steel keeps to prevent forced entry.

#### Rebar

Outerframe features a reinforced thermal block for strength and thermal efficiency.

#### **Hinge Block**

Provides the strongest fixing points available when installing the door.

#### **Door Outerframe**

Multichambered, insulated outerframe for high levels of thermal performance.

#### **Factory Glazing**

No cassettes giving greater resistance to glass removal, perfect colour match and no air or water leakage.

#### **Door Surface**

Thick & tough 3mm skins both internally and externally resist cutting and impact.

#### **3D Hinges**

Engineered 3 way adjustable hinges secured into the Carbon Fibre frame for extra strength.

#### Letterplate

Opens to 180° for convenient and safe day to day use, and comes with integral brush strip for thermal efficiency.

#### **Steel Mesh**

A unique and **optional** welded steel mesh security system can increase the strength of your Rockdoor by 4 times.

### ULTIMATE

#### Series

You care about style, you care about looks, and you obviously care about security. That's why Rockdoor Ultimate is the popular choice for those with discerning tastes and security concerns. Our top-of-the-range door, Rockdoor Ultimate looks superb on any property. Ultra-high security German engineered locks and a Carbon Fibre reinforced frame, makes it the strongest composite door available.

Ultimate comes in a choice of 27 door styles, many of which are exclusive to us. There are several intricate and exquisite glass designs as well as the finest handles and letterplates available.

In addition to security and looks, Ultimate series can also boast Door Set Energy Ratings of A. Please ask you installer for Rockdoors 'Guide to A-Ratings' leaflet before making your choice.



Please ask your installer for our leaflet called "Guide to A-Ratings".

#### Features & Benefits

- Largest collection of A-Rated Doors Available
- Security Rating I as Standard
- 50mm Thick Door Sash
- 3mm High Impact Door Skins
- Full Range of Door Styles & Glass Designs
- Carbon Fibre Reinforced Innerframe
- Soft Coat Low-Emissivity Backing Glass
- Argon Filled Double Glazed Unit
- Warm Edge Spacerbar
- Secure Multipoint Locking System
- 6 Pin Secured by Design Cylinder
- German Engineered 3D Adjustable Hinges
- Stylish High Quality Furniture
- CE Marked as Standard

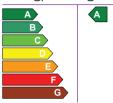
For Energy & Security ratings explained – please visit rockdoor.com.







#### Energy Rating \*



\* Energy ratings vary depending on threshold, glass design and door style choices.

#### Security Rating











### Vermont ULTIMATE

A new addition to the series, the Vermont has been carefully designed to cater for homeowners that want to let light into their hallway, but also want the feeling of security and peace of mind that a narrow piece of glass can provide.

Perfect for both modern and traditional homes, the Vermont looks exquisite when chosen with colours such as Grey, Black, Chartwell Green and all wood effects. Why not complete the look with a stainless steel bar handle.



Vermont, Quadra (Sandstone glass) Onyx Black

(ermont, Haze (Sandstone backing glass), Light O



please see pg 68

For furniture options please see pg 42









Vermont, Grey Shades (Sandblasted glass), Anthracite Grey

<sup>\*</sup> Energy ratings vary depending on threshold & glass design.









For furniture options please see pg 42

Vogue, Abyss (Sandstone glass), Anthracite Grey





For colour options please see pg 68

**3D** Glass


Vogue, Cube (3D with Sandblasted glass), Onyx Black

Vogue, Cube (3D with Sandblasted glass), White (Misted Glass side units)



The Vogue exudes modern contemporary chic and will suit a wide variety of properties. The Cube glass designs feature a simple yet stylish 3-Dimensional effect, which provides a truly stunning look for your home making your neighbours look twice.

























Download Rockdoors app at rockdoor.com



For colour options please see pg 68



For furniture options please see pg 42

# Classic



The Classic from Rockdoor is an outstanding door with timeless features. Simple yet stunning the Classic is popular for both front and back doors as it lets in vast amounts of light.

Secured By Design option only available with clear backing glass.













# Illinois Ultimate

The Rockdoor Illinois, a new addition to our range, is a cross between the popular Jacobean and the Portland and sure to be a firm favourite across the country.







Illinois, Inspire (Inc Gluechip & Sandblasted glass), Chartwell Green









For colour options please see pg 68



For furniture options please see pg 42

# Portland ULTIMATE



Portland, Beacon (Inc Gluechip & Sandblasted glass), Ruby Red

A subtle cross between a Windsor and Kentucky, the Portland offers a large piece of glass making it a clear favourite for those looking to let lots of light into their property. The Portland Beacon has fast become a Rockdoor favourite across the UK.



Portland, Apostle (Inc Gluechip & Sandblasted glass), Irish Oak





Our most popular door, the Jacobean has provided many homeowners with a traditional looking door with stunning glass designs. A Jacobean also looks great as a back door or when combined with sideframes for a front door.







app at rockdoor.com



please see pg 68



please see pg 42





Jacobean, Empire (Inc Gluechip & Sandblasted glass), Irish Oak





Yet further examples of the huge range of glass designs available in the Rockdoor Jacobean.



Saludiasted glass), light Oak

acobean, Linear (Inc Sandblasted glass), Ruby Red †



Download R app at rockd



For colour options please see pg 68



For furniture options please see pg 42

acobean, Summit (Inc Sandblasted backing glass), Anthracite Grey  $\dot{\uparrow}$ 

Energy Rating\*





|acobean, Ellipse (Inc Sandblasted glass),White



Security Rating

\* Energy ratings vary depending on threshold & glass design.

<sup>†</sup> For illustration purposes all glass designs indicated are photographed with a Sandstone backing glass.



Newark



Newark, Lantern (Inc Gluechip & Sandblasted glass), Chartwell Green

Newark, Citadel (Inc Gluechip & Sandblasted glass), Onyx Black



Newark, Citadel (Inc Gluechip & Sandblasted glass), White



please see pg 68



please see pg 42

Newark, Jubilee, Ruby Red †

Security Rating



'Old meets new' in this modern take on a traditional classic. Newark's moulding lines replicate old Victorian characteristics, whilst injecting new fresh and stylish lines to make this a stunning door. Particularly elegant in Ruby Red with a centre knob.





# Georgia & Montana ULTIMATE

The Georgia & Montana provide a close match to traditional timber doors of old. If you're looking for a door with elegance then look no further than these two stunning designs.



Energy Rating\*

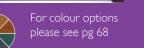


Security Rating

\* Energy ratings vary depending on threshold & glass design.









For furniture options please see pg 42



Colonial & Regency
ULTIMATE

Colonial & Regency are two designs in our collection which are growing in popularity, as they look at home in both traditional and modern properties.





\* Energy ratings vary depending on threshold & glass design.





Download Rockdoors app at rockdoor.com



For colour options please see pg 68

For furniture options please see pg 42

Energy Rating\*

# Windsor

Whilst a hugely popular front door, the Windsor also features on many homeowners back doors, due to the amount of light that passes through the glass, often brightening up kitchens and utilities.





Security Rating

<sup>\*</sup> Energy ratings vary depending on threshold & glass design.



Arcacia, Summit (Inc Sandblasted glass, Onyx Black +



Distinctive moulding lines and a small glass aperture make the Arcacia a great choice for homeowners looking for both privacy and style. The Kentucky carries intricate glass designs such as the Aquarius, which will make your door the envy of your neighbours.



Arcacia, Summit (Inc Sandblasted glass), Onyx Black†



<sup>\*</sup> Energy ratings vary depending on threshold & glass design.

<sup>†</sup> For illustration purposes all glass designs indicated are photographed with a Sandstone backing glass.

## Tennessee & Carolina ULTIMATE

The Tennessee is a recent addition to the Rockdoor collection and features a stunning Gluechip glass design called the Dorado. The Carolina has been one of the UK's most popular door styles for generations.



please see pg 68

Energy Rating\*





Security Rating

- \* Energy ratings vary depending on threshold & glass design.
- † For illustration purposes all glass designs indicated are photographed with
- a Sandstone backing glass.



English Cottage, Clear Glass, Irish Oak





English Cottage, Square Lead, Onyx Black



please see pg 42



English Cottage & Cottage
ULTIMATE

At home in any style of property - and of course not just in England - the English Cottage is aesthetically pleasing & offers a classic combination of quality, functionality and unsurpassed security.

The Cottage Spy View & View Light offers an alternative which suits all styles of properties. Both are available with a wrought Iron handle as shown below.







# Stable Doors ULTIMATE

A Rockdoor Stable Door is quite simply the best Stable Door on the market - greatly admired and respected in the industry, and is one of our most popular styles. It offers all the performance benefits you would expect of a Rockdoor, together with the functionality that only a Stable Door can provide.

The option to open the top door only, ensures that children and pets are kept safe and secure while still allowing fresh air into your home. It offers you the benefits of a window where only a door will fit!

#### New Feature

We recommend choosing a colour matched drip bar with all Stable Doors.













Download Rockdoors app at rockdoor.com



For colour options please see pg 68



For furniture options please see pg 42



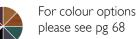
<sup>\*</sup> Energy ratings vary depending on threshold & glass design.

Stable Diamond, Clear Glass, White











For furniture options please see pg 42



# French Doors ULTIMATE

#### Rockdoor French Doors

Rockdoor has raised the bar in the French Door industry and extend the skills, innovation and knowledge gained from manufacturing traditional doors, into making the best French Doors available. You can rest assured the founding principles that made Rockdoor successful are present in French Doors.

#### French Door Security

All Rockdoor French Doors are Secured by Design as standard, meaning its virtually impossible for burglars to break in through them. Only Rockdoor French Doors can combine aesthetics and functionality, with strength and security.

### **Secured by Design**



**Police Preferred Specification** 

## **ULTIMATE**

#### Series Options

Ultimate Series Rockdoors are supplied with the highest quality locks and furniture available. Choose from the locks, furniture and glass options below to personalise your Rockdoor to your exact requirements. Please also use this page to choose any additional backing glass if required.

Security Options Choose either 2 or 4 multipoint hook locks dependant upon your requirements. A 2 hook lock with centre deadbolt lock comes as standard.







4 Hook Locks



Night Latch



Security Mesh



Security Chain

Furniture Options \*Lever/Lever comes as standard.



\*Lever/Lever



Lever/Pad (Exterior only)



Rose Handle



Wrought Iron



Bar Handles (Only available in the Vermont & Vogue)



Escutcheon & Thumbturn

#### Additional Glass Designs

We are pleased to offer the following glass options to help you match certain property types or existing window patterns.



Georgian Bar

Georgian Bar Only available in Windsor, Jacobean, Kentucky, Portland & Stable View Light. Available in White, Light Oak & Woodgrain. Georgian Bar reduces the energy rating from an A to a B.



9mm Diamond Lead 9mm Square Lead



### Surrounding Glass

If you are choosing glass for sideframes, fan lights or arches we recommend choosing Sandstone, Gluechip, Glacier, Woodland, Honeycomb or Misted Glass as these best suit our range of glass designs.



#### Furniture Colours

Choose from the following 4 furniture colours.

#### Coloured Drip Bars

Choose a colour matched Drip Bar to perfectly complement the colour of your door. We recommend a colour matched Drip Bar for all stable doors.



Polished Chrome



Polished Gold





Midnight Black



#### Furniture Options (Cont'd)



Victorian Centre Knob



Letterplate



Urn Knocker



Urn Knocker with spy hole



**Numerals** 

#### Obscure/Backing Glass

Choosing an obscure backing glass in replacement of clear glass will reduce the Door Energy Ratings - we recommend all designs featuring Gluechip glass are backed using clear glass to enable us to use Soft Coat glass. Alternatively if you would like a different backing glass, the following options are available.



Gluechip (Gluechip bespoke random pattern, extra cost option)



Honeycomb


Glacier



Woodland



Sandstone



Misted (extra cost option)

#### Threshold

Choose a threshold to suit your lifestyle. Our most common threshold is option I as this is suitable for wheelchair and pram access.



I. Low Aluminium

**Threshold** 

(Document L compliant & Suitable for Tie-Bar)

Low Aluminium Thresholds may reduce your doors energy rating.



2. Slim PV Threshold



3. Full PVC Threshold

## ELITE

#### Series

Security and safety are obviously paramount, but you want a competitively priced door that looks great too. Rockdoor Elite Series is exactly that.

Featuring secure multipoint hook locks, the Elite Series offers a wide choice of stylish door and glass designs as well as quality handles and letterplates. The Elite Series can play a big part in keeping your home and family safe and warm.

Elite Series features Door Energy Ratings of  $\mathbb{C}$  (which is still far above industry standards). To achieve this, we use warm edge spacerbars and energy efficient hard coat glass. To ensure your door is  $\mathbb{C}$ -Rated choose a clear backing glass.

Please note: Glass designs in the Elite Series are photographed on a Sandstone backing glass for illustrative purposes. Please choose Sandstone backing glass if you require extra privacy.

#### Features & Benefits

- Energy Rating C if Chosen With Clear Backing Glass
- Security Rating 3 as Standard
- 44mm Thick Door Sash
- 2mm High Impact Door Skins
- Aluminium Reinforced Frame
- Hard Coat Backing Glass
- Argon Filled Double Glazed Unit
- Warm Edge Spacerbar
- Secure Multipoint Locking System
- Engineered 3D Adjustable Hinges
- High Quality Furniture
- CE Marked as Standard

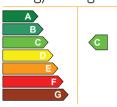
For Energy & Security ratings explained – please visit rockdoor.com.







### Energy Rating\*



\* Energy ratings vary depending on threshold, glass design and door style choices.

#### Security Rating













Jacobean, Summit (Inc Sandblasted glass), Anthracite Grey  $\dagger$ 

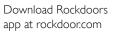






For furniture options please see pg 56







# Jacobean

Rockdoors most popular door style the Jacobean is available from the Elite Series in various glass designs including the Ellipse, Summit and Linear Glass designs from the Elite Series can also be selected for Ultimate Series Rockdoors for extra strength, security and thermal efficiency.





<sup>\*</sup> Energy ratings vary depending on threshold & glass design.

\*\* Simple Lite designs see pg 57.

<sup>†</sup> For illustration purposes all glass designs indicated are photographed with a Sandstone backing glass.





Windsor, Linear (Inc Sandblasted glass), Onyx Black †



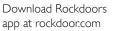






For furniture options please see pg 56







For colour options please see pg 68

## Windsor

Hugely popular as both a front door and back door, the Windsor lets a large amount of light into hallways, kitchens and utilities.

Glass designs from the Elite Series can also be selected for Ultimate Series Rockdoors for extra strength, security and thermal efficiency.





 $<sup>\</sup>ensuremath{^{*}}$  Energy ratings vary depending on threshold & glass design.







For furniture options please see pg 56



Download Rockdoors app at rockdoor.com



Kentucky & Regency

**ELITE** 

Similar to the Windsor, but with a curved glass design, the Kentucky is also hugely popular as both a front door and back door due to the large amounts of light that can pass through it. Additionally the Regency is a classic looking door providing extra privacy where required.







### **Arcacia ELITE**

The Arcacia and its distinctive moulding lines is available in the Elite Series in several glass designs which stylishly show off the door.







For furniture options please see pg 56



Download Rockdoors app at rockdoor.com



For colour options please see pg 68







Arcacia, Summit (Inc Sandblasted glass), Onyx Black †





<sup>\*</sup> Energy ratings vary depending on threshold & glass design. † For illustration purposes all glass designs indicated are photographed with a Sandstone backing glass.

Colonial, Anthracite Grey





Download Rockdoors

app at rockdoor.com







Colonial, Light Oak

For furniture options please see pg 56





For colour options please see pg 68

Tennessee, Linear (Inc Sandblasted glass), Emerald Green †

Tennessee & Colonial

**ELITE** 

The Tennessee offers both traditional styling and modern glass designs including the Ellipse, Summit and Linear. The Colonial is perfect for homeowners looking for ultimate privacy. Glass designs from the Elite Series can also be selected for Ultimate Series Rockdoors for extra strength, security and thermal efficiency.



Tennessee, Ellipse (Inc Sandblasted glass), White †



<sup>\*</sup> Energy ratings vary depending on threshold & glass design. † For illustration purposes all glass designs indicated are photographed with a Sandstone backing glass.



Elite Series Rockdoors feature good quality furniture in the options as listed below. Please also use this page to choose any additional backing glass if required.

Security Options A 2 hook lock with centre deadbolt lock comes as standard.





2 Hook Locks

Security Chain

#### Furniture Options \*Lever/Lever comes as standard.











\*Lever/Lever

Lever/Pad (Exterior only)

Victorian Centre Knob (Chrome only)

Letterplate

Urn Knocker

#### Additional Glass Designs

We are pleased to offer the following glass options to help you match certain property types or existing window patterns.



Only available in Windsor, Jacobean, Kentucky. Available in White, Light Oak & Woodgrain, Georgian Bar reduces the energy rating from a C to a D.





9mm Diamond Leac

d 9mm Square Lead

#### Surrounding Glass

If you are choosing glass for sideframes, fan lights or arches we recommend choosing Sandstone as this best suits our range of glass designs in the Elite Series.



#### **Furniture Colours**





#### Simple Lite & Matching Sideframes

Simple Lite designs provide a translucent effect and are mounted on Misted Glass therefore not requiring an additional obscure backing glass. As designs are individually crafted, they may contain air inclusions and could appear slightly non-uniform which is considered an authentic attribute of the liquid pattern.

Simple Lite designs are also available with matching patterns in sideframes and/or fan lights. Please as your installer for more information.







#### Obscure/Backing Glass

Choosing an obscure backing glass in replacement of clear glass will reduce the Door Energy Rating, All glass designs in the Elite section have been photographed using a Sandstone backing glass for privacy. If you would like a different obscure/backing glass, the following options are available.



Urn Knocker







#### Threshold

Choose a threshold to suit your lifestyle. Our most common threshold is option I as this is suitable for wheelchair and pram access.



2. Slim P



## SELECT

#### Series

Ideal for many different styles of property, the Rockdoor Select Series is strong, secure and performs extremely well keeping you and your family safe and warm. Choose from different glass designs including coloured diamonds for a simple yet stunning effect, or from our Clear Lite range of designs. The Select Series is also popular as a back door option with plain or patterned glass.

Available in a choice of 7 different door styles, the Select Series comes complete with secure multipoint locks for your peace of mind.

Select Series features Door Energy Ratings of E which is the industry standard for thermal efficiency.

Please note: Glass designs in the Select Series are photographed on a Sandstone backing glass for illustrative purposes. Please choose Sandstone backing glass if you require extra privacy.

#### Features & Benefits

- Door Energy Rating E
- Security Rating 5 as Standard
- 44mm Thick Door Sash
- 2mm High Impact Door Skins
- Aluminium Reinforced Frame
- Warm Edge Spacerbar
- Thunderbolt Multipoint Locking System
- Traditional Butt Hinges
- High Quality Furniture
- CE Marked as Standard

For Energy & Security ratings explained – please visit rockdoor.com.

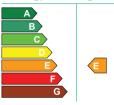






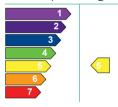


#### Energy Rating\*



\* Energy ratings vary depending on threshold, glass design and door style choices.

#### Security Rating







### Jacobean & Windsor **SELECT**

The Select Series Jacobean & Windsor provides several glass designs for homeowners wanting a good quality front door but with a simple glass design. Alternatively, Jacobeans & Windsors from the Select Series prove popular as a cost effective back door option. Glass designs from the Select Series can also be chosen for Ultimate or Elite Series

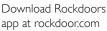
Rockdoors for extra strength, security and thermal efficiency.













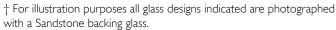
For colour options please see pg 68



acobean, Crystal Bevel, White †

For furniture options please see pg 66





Windsor, White Diamond, White

Vindsor, Red Diamond, Ruby Red †

Windsor, Crystal Bevel, Onyx Black †

Windsor, Green Diamond, Emerald Green †

<sup>\*</sup> Clear Lite designs please see pg 67.

# Kentucky & Arcacia

Whether for an attractive front door with a simple yet stylish glass design, or a back door/side door with clear glass, the Kentucky & Arcacia have it all. Glass designs from the Select Series can also be chosen for Ultimate or Elite Series Rockdoors for extra strength, security and thermal efficiency.







For colour options please see pg 68



Kentucky, Crystal Bevel, Anthracite Grey \*

For furniture options please see pg 66





Arcacia, Crystal Bevel, Anthracite Grey †

Arcacia, White Diamond, White †





† For illustration purposes all glass designs indicated are photographed with a Sandstone backing glass.



Regency & Colonia









Download Rockdoors app at rockdoor.com

Tennessee



For colour options please see pg 68

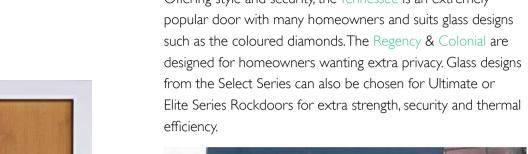


For furniture options please see pg 66



Offering style and security, the Tennessee is an extremely







Regency, Clear Glass, Irish Oak



† For illustration purposes all glass designs indicated are photographed with a Sandstone backing glass.





Select Series Rockdoors are available in the furniture options as listed below. Please also use this page to choose any additional backing glass if required.

Security Options A 2 bolt lock with centre deadbolt lock comes as standard.





2 Bolt Locks

Security Chain

#### Furniture Options \*Lever/Lever comes as standard.











\*Lever/Lever

Lever/Pad (Exterior only)

Victorian Centre Knob

Letterplate

Urn Knocker

#### Additional Glass Designs

We are pleased to offer the following glass options to help you match certain property types or existing window patterns.



Georgian Bar

Only available in Windsor, Jacobean, Kentucky. Available in White, Light Oak & Woodgrain.





9mm Diamond Lead 9mm Square Lead

#### Surrounding Glass

If you are choosing glass for sideframes, fan lights or arches we recommend choosing Sandstone as this best suits our range of glass designs in the Select Series.



#### **Furniture Colours**





Gold Chrome

### Clear Lite

Clear Lite glass designs are available in Crystal which is mounted on Sandstone Backing Glass therefore not requiring an additional backing glass. Crystal provides a translucent effect to the glass. As the designs are individually crafted, they may contain air inclusions and could appear slightly non-uniform which is considered an authentic attribute of the unique liquid pattern.







Urn Knocker with spy hole

Numerals



#### Obscure/Backing Glass

All glass designs in the Select series have been photographed using a Sandstone backing glass for privacy. If you would like a different obscure/ backing glass, the following options are available.







Sandstone



Gluechip

Honeycomb (Gluechip bespoke random pattern, extra cost option)

Woodland

Misted (extra cost option)

#### **Threshold**

Choose a threshold to suit your lifestyle. Our most common threshold is option I as this is suitable for wheelchair and pram access.



I. Low Aluminium

Threshold

(Document L compliant) (Suitable for Tie-Bar)



2. Slim P' Threshold



3. Full PV Threshold

		·
Emerald Green	Lignt Oak Available with matching outerframe.	VVNITE Available with matching outerframe.
Ruby Red	Irish Oak Available with matching outerframe.	Onyx Black Available with matching outerframe.
Sapphire Blue	Rosewood Available with matching outerframe.	Cream Available with matching outerframe.
Chartwell Green Available with matching outerframe.	Mahogany Available with matching outerframe.	Anthracite Grey Available with matching outerframe.

#### Colour, inside & out

Rockdoors are available in 12 different colours as shown. As Rockdoors are 'made to order', not 'cut to size', all colours shown are available inside & out.



Please check colour swatch before ordering.

Visit our online gallery at rockdoor.com

#### Heat Shield

Doors are prone to high levels of heat absorption which can often cause problems. Rockdoor however has the solution called Heat Shield technology which is standard on all Woodgrain & Coloured Rockdoors. Heat Shield reflects all of the NIR rays of the sun helping to keep the doors surfaces cool.





# iPhone & iPad Rockdoor At Your Fingertips

Here's a great way to browse at your leisure the superb Rockdoor range. Download the new Rockdoor App now and you can choose the design, glass and colour that most appeals to you, using the latest technology available.

Rockdoor's App is completely free and provides the perfect way to visualise how a Rockdoor will look on your home. Using Augmented Reality Technology, Rockdoor has created an App that lets you photograph your existing door, then choose from a selection of images to help your choose the perfect Rockdoor that best compliments your home.

You can then scale the image as required on screen, so it gives you an accurate impression of how a new Rockdoor would look on your property.





#### The Rockdoor App enables you to do the following:

- Take a picture of your existing door through the camera on your iPhone or iPad.
- You can then choose from a huge range of door styles, colours and glass designs to help you choose a Rockdoor which best suits your property.
- Once you have chosen your Rockdoor, the picture can be viewed over the top of your existing door picture using Augmented Reality Technology.



#### **Glazing** Security Strength Secured by Design Carbon Fibre reinforcing. German engineered ■ Made to measure. hook locks. Unique construction. 25mm solid brass ■ 50mm sash. hooks (4 hook option) ■ 3mm high Full length keep. impact Deadlock. external skin. ■ 6 Pin Secured ■ 3mm high by Design impact internal cylinder made Crisp edge CNC aperture. skin. to BS1303. Cylinder guard. ■ 44mm Press glazed technology. Concealed antirigid core. High security glazing system. drill plate. Draft - leak proof seal. Glazing Security Strength German engineered Aluminium reinforcing. lock, Made to measure. 20mm steel Unique construction. hooks. 44mm sash. Single pocket 2mm high keeps. impact Deadlock. external skin. 6 pin cylinder. 2mm high Cylinder guard. impact internal Press glazed technology. skin. 40mm rigid High security glazing system. Draft - leak proof seal. core. Glazing Security Strength German engineered Aluminium reinforcing. lock. Made to measure. 20mm steel bolts. Unique construction. Single pocket 44mm sash. keeps 2mm high Deadlock. impact 6 pin cylinder. external skin. 2mm high



Still struggling to decide which Rockdoor Series best suits your requirements? Then why not use the above chart to compare everything from the strength & security, to furniture quality & energy efficiency of each Series.

### ULTIMATE

#### **Series**

impact internal skin.

■ 40mm rigid

core.

Rockdoors most secure, stylish and thermally efficient composite door, the Ultimate Series provides homeowners everything they could ever need from a top of the range entrance door. If you choose from the Ultimate Series, you can also select a glass design from the Elite or Select Series.



Press glazed technology.

pg 8 - 43

High security glazing system.Draft - leak proof seal.









- Largest collection of glazed A-Rated doors available
- 50mm thick sash.
- Carbon Fibre reinforcement
- 22mm Argon filled units.
- Soft coat glass.
- Warm edge spacerbar technology.
- 5 chamber outer profile.
- Outer profile reinforced thermal rebar.
- Twin seal weather gasket.



#### **Glass Designs**

- Available from the Elite & Select series
- Sandblasted.
- Beveled designs.
- Simple Lite designs. Clear Lite designs.
- Coloured Film designs.
- Crysta Bevel designs.

#### **Letterplate**

180° opening.



- Minimal plastic surround.
- Thermal/acoustic seal.
- Fully sprung closing.

**Letterplate** 

180° opening.

#### **Handle**



- operation.
- 2 security fixings.

#### Thermal Efficiency



- C-Rated door range when ordered with clear backing glass.
- 44mm thick sash.
- 18mm Argon filled units.
- Hard coat glass.
- Warm edge spacerbar technology.
- 5 chamber outer profile.
- Outer profile reinforced thermal rebar.
- Twin seal weather gasket.





#### **Glass Designs**

- Available from the Select series.
- Clear Lite designs.
- Coloured Film designs.
- Crystal Bevel designs.
- Plastic surround.
- Thermal/acoustic seal.

Chrome Gold

- Fully sprung closing.
- 90° opening.

#### **Handle**



- levers & backplates.
- Spring cassette for ease of operation.
- 2 security fixings.

#### Thermal Efficiency



- E-Rated door range when ordered with clear backing glass.
- 44mm thick sash.
- I 8mm double glazed units.
- Warm edge spacerbar technology.
- 5 chamber outer profile.
- Outer profile reinforced thermal rebar.
- Weather seal gasket.





#### Series

pg 44 - 57

Elite Series features a reduced of door styles range homeowners wanting a high quality door, a stylish glass design and good quality furniture. If you choose from the Elite Series, you can also select a glass design from the Select Series.



Series

pg 58 - 67

The Select Series provides a simple and affordable solution for homeowners looking for glass designs, whilst still wanting an attractive looking secure composite door.



